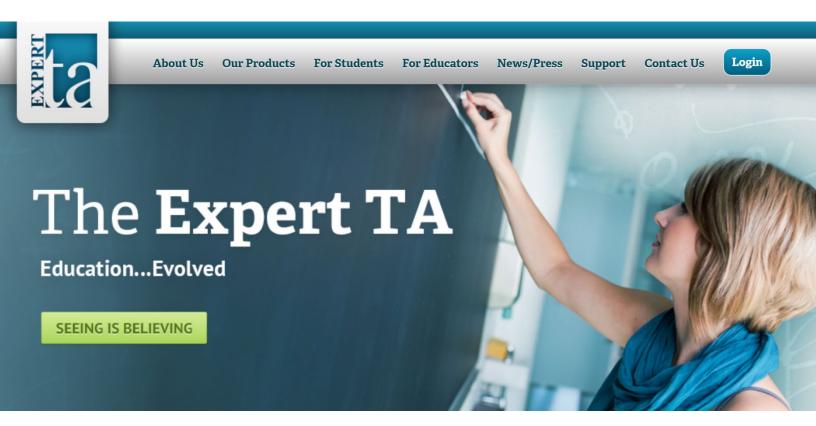
Expert TA: Student Registration Instructions

Last Updated: August, 2021





Contents

Course	e Registration	3
	w Expert TA User Registration	
	urning Expert TA User Registration	
	S Users (Blackboard, Canvas, etc.)	
	t TA: How-to-Pay	
	Credit Card	
•	Bookstore Access Code	
-	14-Day Trial	
	er Payment you can now begin using Expert TA	
AIL	zi rayinent you can now degin using expert i.A	0

Course Registration

When registering for a class your instructor will provide you with a registration URL that is unique to that class. It will look similar to the one below.

http://goeta.link/DEI56MO-AB1234-567

After entering your URL, you will see the initial Course Registration page.

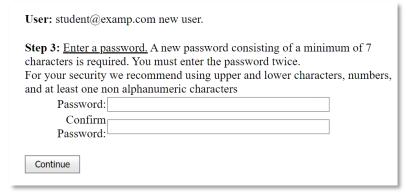
Comment

Registration Information		
Code: Role: Student		
Class Description:		
Wrong class? Click here to enter a new class code.		
Step 2: Enter a valid email address. You must enter the address exactly the same in both fields for confirmation. Note: Most college and universities require you to use your college or university email address (i.e. not your Yahoo or Gmail account). Please use your university e-mail address unless your instructor has directed you		
otherwise.		
Email Address:		
Confirm Email:		
Continue		

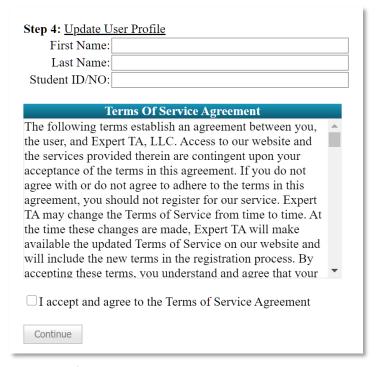
Note: The entry form above works for both new and existing accounts. If you enter an email address that exists in the system then you will be prompted to enter your password. Ideally, if you have made an account before then you should continue using that account anytime you register for a new class.

New Expert TA User Registration

After entering an email address that has not been used in the Expert TA system you will see the same email address you just provided and be prompted to create a password.



From here you will provide your name as well as a student ID if you have one. A student ID is not required and this field can be left blank.



Continuing from here will be take you to the payment page.

Returning Expert TA User Registration

After entering an email address that is already in the system, you will be prompted to enter your existing password.



Upon entering the correct password you will be taken to the payment screen. LMS Users (Blackboard, Canvas, etc.)

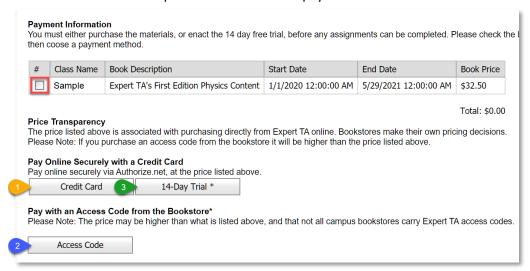
LMS Users (Blackboard, Canvas, etc.)

Registration and content should only be accessed through your LMS provider.

From inside of your LMS, open any available Expert TA assignment. This action brings you directly to the take assignment page. If you are using Expert TA in your course for the first time, you will be given the choice between payment or using a free 14-day trial.

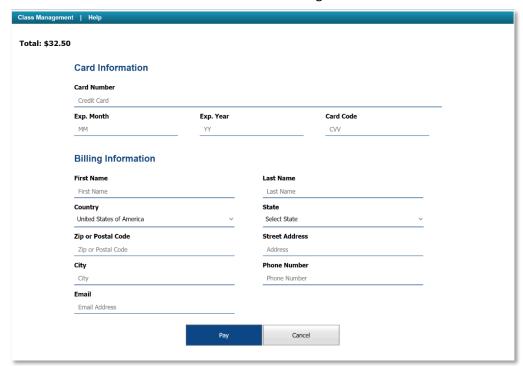
Expert TA: How-to-Pay

There are three different options available on the payment screen.



1) Credit Card

For credit card payments you must select the checkbox for each class you will make a payment towards and then select "Credit Card". You will then be brought to the Credit Card screen.



Note: It is important to use the billing address that belongs to the credit or debit card being used. Using a different address will result in a failed payment attempt.

2) Bookstore Access Code

Depending on your school, you may have the option to purchase an access code from your schools bookstore.

Select the class you wish to apply the access code to and select the "Access Code" button. Afterwards you will be prompted to enter a four-part code like in the example below.

ACCESS CODE EXAMPLE: AB12-9999-OBW5-I17G

Note: A common mistake made by users is due to the fact that some characters are easily mistaken, such as the letter O and the number O or the letter I, letter L, and the number 1.

Please Note: The price may	be higher than what is listed above, and that not all campus bookstores carry Expert TA access co	odes.
Access Code		
	Access Code: Submit Cance	I

3) 14-Day Trial

You are able to apply a 14-day trial once per class. Select the class you wish to apply the trial period to and select "14-Day Trial".

Note: Once your trial period has expired you will be prompted for payment again. Any work done during the trial period will be saved and available once payment has been completed.

After Payment you can now begin using Expert TA.

You will be directed to the *Class Management* screen, and you will be ready to complete assignments and will have access to Expert TA's Tutorials.